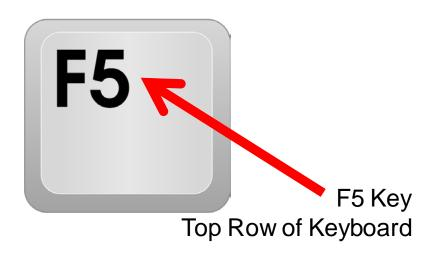
### Welcome!

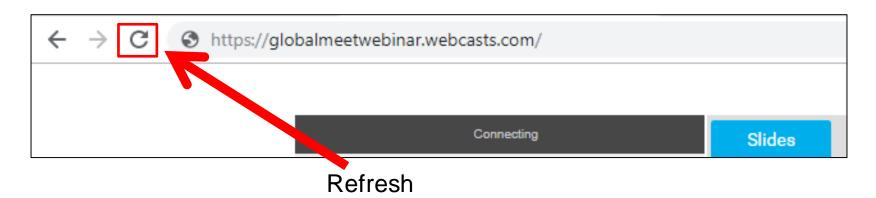
- Audio for this event is available via GlobalMeet<sup>®</sup> Internet streaming.
- Connect via Chrome.
- No telephone line is required.
- Computer speakers or headphones are necessary to listen to streaming audio.
- Limited dial-in lines are available.
  Please request a dial-in line via the "Ask a Question" box.
- This event is being recorded.

007

### **Troubleshooting Audio**

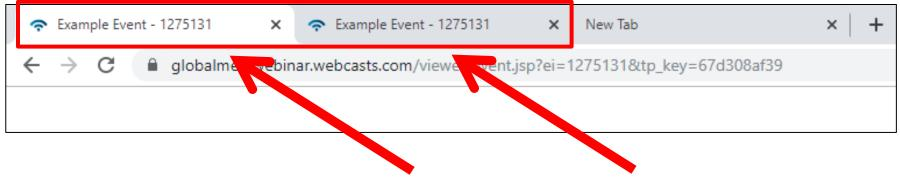
Audio from computer speakers breaking up? Audio suddenly stop? Click Refresh – or – Press F5





### **Troubleshooting Echo**

- Hear a bad echo on the call?
- Echo is caused by multiple browsers/tabs open to a single event (multiple audio feeds).
- Close all but one browser/tab and the echo will clear.



Example of Two Browsers/Tabs Open in Same Event

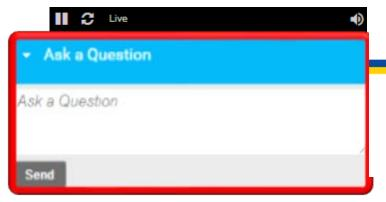
### **Submitting Questions**

Type questions in the "Ask a Question" section, located on the left-hand side of your screen.



#### Outpatient Quality Program Systems and Stakeholder Support Team

**Today's Presentation** 



#### **CENTERS FOR MEDICARE & MEDICAID SERVICES**

TR

### The Escape Room: The Search for Clues in Your Data Abstraction

# Outpatient Quality Program Systems and Stakeholder Support Team

### Acronym List

ADVS	Activities of Daily Vision Scale	HQR	Hospital Quality Reporting
ASC	Ambulatory Surgical Center	MIF	Measure Information Form
CMS	Centers for Medicare & Medicaid Services	PACU	Post Anesthesia Care Unit
CY	Calendar Year	Pre-op	Preoperative
ED	Emergency Department	PRN	Pro re nata (when necessary)
FIT	Fecal Immunochemical Test	VF	Visual Function
FSR	Facility-Specific Report		

a nito.

21

**\*\***/1

rii si

## Learning Objectives

Attendees will be able to:

- Use the specifications manual to assist in abstracting measures for this program.
- Recognize some common difficulties with chart-abstracted measures.
- Describe tips for resolving issues.
- Locate online resources available to assist with successful reporting.

## **Program Announcements**

- The Calendar Year (CY) 2022 proposed rule will be published soon.
  - A webinar to discuss proposals for this program will be presented once the rule is published.
- Today's slides can be found on our website at: <u>QualityReportingCenter.com.</u>

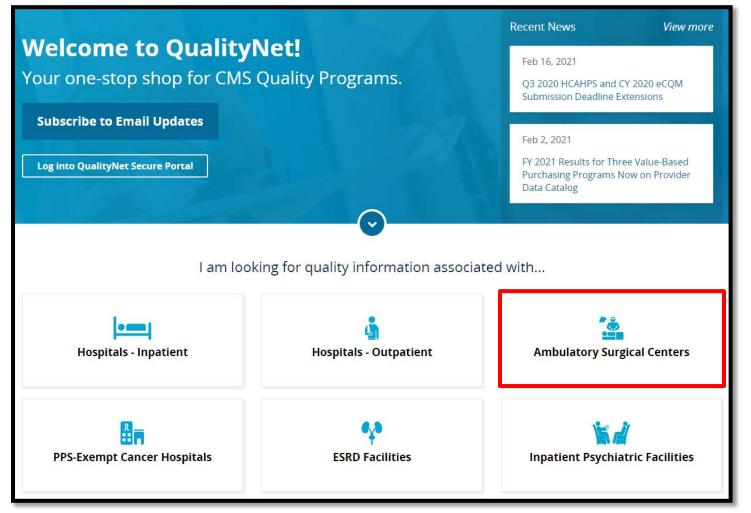




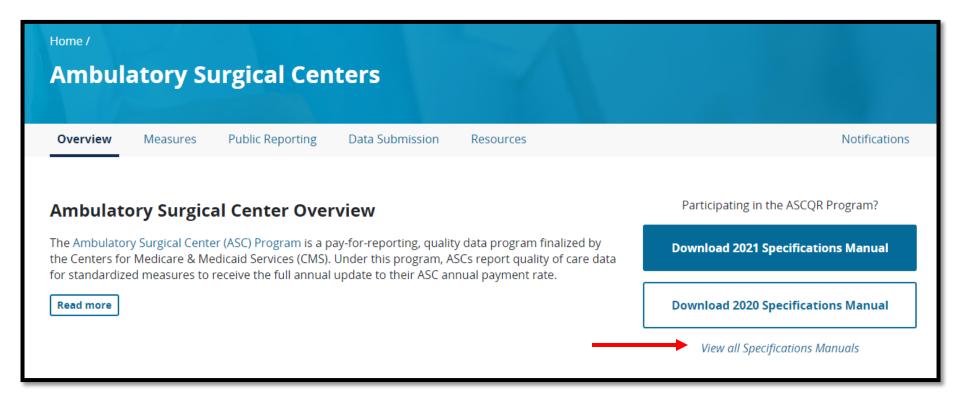
## **Choose Your Program**

(VC

#### QualityNet.cms.gov



## Locate the Specifications Manual



## Web-Based Measures

Measures Submitted via a web-based tool include:

- ASC-9: Appropriate Follow-Up Interval for Normal Colonoscopy in Average Risk Patients
- ASC-11: Cataracts Improvement in Patient's Visual Function within 90 Days Following Cataract Surgery (voluntary)
- ASC-13: Normothermia
- ASC-14: Unplanned Anterior Vitrectomy

# Scenario

## ASC-9: Appropriate Follow-Up Interval for Normal Colonoscopy in Average Risk Patients

A 70-year-old patient had a colonoscopy done at our hospital. Other than "return PRN," there is no documentation of a recommended follow-up colonoscopy.

Would this case be excluded from the denominator?

## **Review and Answer**

#### **Denominator Exclusions:**

"…… Documentation indicating no follow-up colonoscopy is needed or recommended is only acceptable if the patient's age is documented as ≥66 years old, or life expectancy < 10 years…."</li>

This case would be excluded from the denominator because no follow-up colonoscopy is needed or recommended is acceptable if the patient's age is greater than or equal to 66 years old.

# Scenario

## ASC-9: Appropriate Follow-Up Interval for Normal Colonoscopy in Average Risk Patients

The patient's age is 66 years old. The physician documents in the colonoscopy report: "Repeat colonoscopy PRN for screening purposes."

Is this acceptable documentation to exclude the case?

# Review

#### **Denominator Exclusions:**

 ".... Documentation indicating no follow-up colonoscopy is needed or recommended is only acceptable if the patient's age is documented as ≥66 years old, or life expectancy <10 years...."</li>

### Answer

This case would be excluded from the denominator because of the patient's age and guidance that specifies documentation indicating no follow-up colonoscopy is needed or recommended is acceptable if the patient's age is greater than or equal to 66 years old.

### Scenario

# ASC-9: Appropriate Follow-Up Interval for Normal Colonoscopy in Average Risk Patients

A patient arrived for a screening colonoscopy and there is the following documentation in the medical record: "Diverticulosis in the sigmoid colon and in the descending colon. The examination was otherwise normal. No specimens collected. Recommendation: Discharge patient to home. Consider FIT testing for non-invasive means of screening for polyps and lesions as we were unable to reach the cecum."

Would this case be excluded based on a medical reason?

## **Review and Answer**

#### **Denominator Exclusions:**

 "Documentation of medical reason(s) for not recommending at least a 10-year follow-up interval ..... Documentation of a medical condition or finding can be used as a medical reason(s) for denominator exclusion purposes only if the documented recommended followup interval is less than 10 years."

No. This case will not be excluded. You cannot exclude a case from the measure based on a medical reason if there is no documentation recommending a follow-up interval of less than 10 years.





A

E

# ASC-9 Numerator

Numerator Statement: Patients who had a recommended follow-up interval of at least 10 years for repeat colonoscopy documented in their colonoscopy report

• All cases that meet the numerator statement will be the numerator.

## **ASC-9** Denominator

**Denominator Statement:** All patients aged 50 to 75 years of age receiving screening colonoscopy without biopsy or polypectomy.

- To determine the denominator, you will refer to the Measure Information Form (MIF) using the denominator statement, denominator criteria, and denominator exclusions.
- All cases that meet these criteria will be your total population.

## **Sampling Specifications**

#### **Sampling Specifications**

ASC-9, ASC-11\*, and ASC-13 – The sampling size specifications for ASC-9, ASC-11\*, and ASC-13 have been established and are specified in the table below.

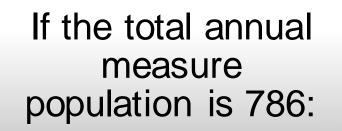
Table 3: Sample size requirements per year per ASC for Endoscopy/Polyp Surveillance (ASC-9) or Cataracts (ASC-11\*) measures, or Normothermia Outcome (ASC-13).\*\*

Population Per Year	0-900
Yearly Sample Size	63
Quarterly Sample Size	16
Monthly Sample Size	6
<b>Population Per Year</b>	≥ 901
Yearly Sample Size	96
Quarterly Sample Size	24
Monthly Sample Size	0

\*Submission of data for ASC-11 is voluntary.

\*\*For ASCs with fewer than 63 cases, the total population of cases is required.

### Summary



• Sample size is 63.

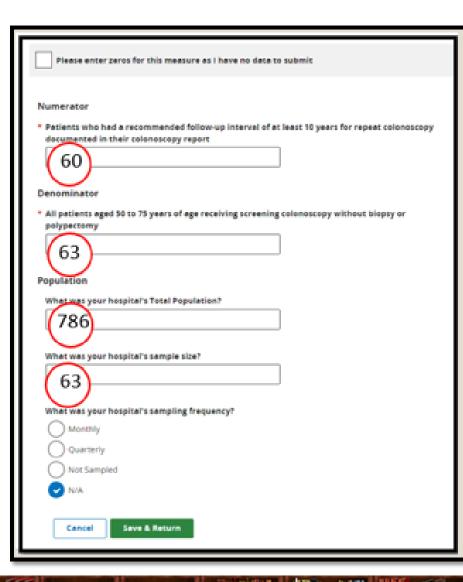
#### Denominator

The denominator is 63, the number of your minimum sample size.

#### Numerator

 The numerator is 60 (from the 63 cases that met the numerator criteria).

## **Example Submission**



Our example case is described as having the following:

- Total population of 786
- Sample size of 63, according to Table 3 in the manual
- Denominator of 63
- Numerator of 60, as 60 cases out of the sample size of 63 cases met the numerator criteria.

## What do you think?

TUC





### Scenario

#### ASC-11: Cataracts: Improvement in Patient's Visual Function within 90 Days Following Cataract Surgery

Can a provider make their own Visual Function Assessment Tool and/or are they required to use one that is "appropriately validated" such as National Eye Institute Visual Function Questionnaire, the Visual Function

(VF-14), the modified VF-8, the Activities of Daily Vision Scale (ADVS), the Catquest, or the modified Catquest-9?

# Review

#### **Additional Instructions:**

Definition for Survey: An appropriate data collection instrument is an assessment tool that has been validated for the population for which it is being used; this measure utilizes a visual function survey. While it is recommended that the facility obtain the survey results from the appropriate physician or optometrist, the surveys can be administered by the facility via phone, mail, email, or during clinician follow-up. For this measure, the same data collection instrument (i.e., survey) must be used preoperatively and post-operatively.



### Answer

While a provider is not limited to using the data collection instruments listed in the Specifications Manual, the instrument must be "appropriate" and "validated for the population for which it is being used."

# Scenario

#### **ASC-13: Normothermia**

The patient arrived in the PACU at 0700. His temperature was 95° Fahrenheit. At 7:10 a.m., his temperature was retaken and was 96.8 degrees Fahrenheit.

Is it true that if multiple temperatures were taken within 15 minutes of arrival to the PACU, if one of them is 96.8 or greater, the patient belongs in the numerator?

# Review

#### **Description:**

This measure is used to assess the percentage of patients having surgical procedures under general or neuraxial anesthesia of 60 minutes or more in duration are normothermic within 15 minutes of arrival in PACU.

#### Numerator:

Surgery patients with a body temperature equal to or greater than 96.8 Fahrenheit/36 Celsius recorded within fifteen minutes of arrival in PACU.

#### **Denominator:**

All patients, regardless of age, undergoing surgical procedures under general or neuraxial anesthesia of greater than or equal to 60 minutes duration.



### Answer

Yes, it is true that it does not matter if there were multiple temperatures recorded, as long as one of the temperatures taken is 96.8 Fahrenheit/36 Celsius or greater within 15 minutes of arrival to PACU. In this case, there was a temperature of 96.8°Fahrenheit within 15 minutes of arrival to PACU.

# Scenario

#### **ASC-13: Normothermia**

On occasion we have colonoscopy cases that last longer than 60 minutes.

How would we abstract for patients who did not enter a PACU after surgery?

### **Review and Answer**

### **Description:**

This measure is used to assess the percentage of patients having surgical procedures under general or neuraxial anesthesia of 60 minutes or more in duration are normothermic within 15 minutes of arrival in PACU.

If general anesthesia is used with a colonoscopy case lasting longer than 60 minutes, this would require the patient's body temperature to be recorded within 15 minutes of PACU arrival (or pre-op room for postanesthesia care). If the case did not meet these criteria, it would be excluded from the measure.



## Scenario

#### **ASC-14: Unplanned Anterior Vitrectomy**

A patient is brought to our ASC for a cataract surgery, but there was no mention of an unplanned anterior vitrectomy noted on that cataract visit. Two days later an anterior vitrectomy is noted in the medical record.

Should this secondary visit for the anterior vitrectomy be ignored due to the fact it was completed on a separate visit?

# Review

### **Description:**

This measure is used to assess the percentage of cataract surgeries that have an unplanned anterior vitrectomy.

#### Numerator:

All cataract surgeries that had an unplanned anterior vitrectomy.

#### **Denominator:**

All cataract surgeries.

### **Definitions:**

Unplanned anterior vitrectomy: an anterior vitrectomy that was not scheduled at the time of the patient's admission to the ASC.



### Answer

This measure only includes an anterior vitrectomy that was not scheduled at the time of the patient's admission to the ASC.

This case would not be included. The vitrectomy would have had to be performed during the cataract surgery and would not include a vitrectomy done on a different encounter date.

## Scenario

### **ASC-14: Unplanned Anterior Vitrectomy**

It is not unusual to have an anterior vitrectomy performed due to bag rupture during the cataract surgery.

Do we submit only those who come in for a separate procedure?

### **Review and Answer**

### **Description:**

This measure is used to assess the percentage of cataract surgeries that have an unplanned anterior vitrectomy.

The vitrectomy would have to be performed during the cataract surgery encounter and would not include a vitrectomy done outside of the cataract surgery admission date. Any unplanned anterior vitrectomy that was not scheduled at the time of the patient's admission to the ASC would be included. This case is unplanned and would be included in the measure.





A

E

## **COVID-19 Impact**

**Question:** How does COVID-19 impact reporting for ASC-9, ASC-11, ASC-13, and ASC-14?

**Answer:** Under the COVID-19 exception, CMS did not require facilities to report data for the web-based measures from January 1 through June 30, 2020. However, providers could voluntarily report data from this period. If facilities opted to include data for the entire 12 months, the results reported for calendar year 2022 payment determination will include data for all 12 months (January 1, 2020–December 31, 2020).

#### Additional information can be found at:

https://www.cms.gov/newsroom/press-releases/cmsannounces-relief-clinicians-providers-hospitals-and-facilitiesparticipating-quality-reporting.

## **Claims-Based Measures**

- **ASC-12:** Facility 7-Day Risk-Standardized Hospital Visit Rate after Outpatient Colonoscopy
- **ASC-17:** Hospital Visits After Orthopedic Ambulatory Surgery Center Procedures
- **ASC-18**: Hospital Visits After Urology Ambulatory Surgery Center Procedures
- ASC-19\*: Facility-Level 7-Day Hospital Visits after General Surgery Procedures Performed at Ambulatory Surgical Centers

\*ASC-19 begins with payment year 2024.

### Reports

Question: What is my Facility-Specific Report (FSR)?


**Answer:** FSRs include information such as facilitylevel measure results, state and national results, Medicare claims data to calculate measure results, measure performance information, and a summary of each facility's case mix. The FSRs released in spring 2021 covered public reporting period 2021 for the ASC-12, ASC-17, and ASC-18 measures.

### What do you think?

TUC









## Resources

- Today's presentation can be found on <u>www.QualityReportingCenter.com.</u>
- For measure-specific questions, use the *QualityNet* <u>Quality Question and Answer Tool</u>.
- For program-related questions, call the support team help desk.
  - Phone: 866.800.8756



## **Continuing Education Approval**

This program has been approved for one continuing education credit for the following boards:

- National credit
  - Board of Registered Nursing (Provider #16578)

#### • Florida-only credit

- Board of Clinical Social Work, Marriage & Family Therapy and Mental Health Counseling
- Board of Registered Nursing
- Board of Nursing Home Administrators
- Board of Dietetics and Nutrition Practice Council
- Board of Pharmacy

**Note:** To verify CE approval for any other state, license, or certification, please check with your licensing or certification board.

### Disclaimer

This presentation was current at the time of publication and/or upload to the Quality Reporting Center or *QualityNet* websites. If Medicare policy, requirements, or guidance changes following the date of posting, this presentation will not necessarily reflect those changes; given that it will remain as an archived copy, it will not be updated.

This presentation was prepared as a service to the public and is not intended to grant rights or impose obligations. Any references or links to statutes, regulations, and/or other policy materials are provided as summary information. No material contained herein is intended to replace either written laws or regulations. In the event of any discrepancy between the information provided by the presentation and any information included in any Medicare rules and/or regulations, the rules or regulations shall govern. The specific statutes, regulations, and other interpretive materials should be reviewed independently for a full and accurate statement of their contents.