

Inpatient Psychiatric Facility Quality Reporting Program: Claims-Based Measure Specifications

This document is a resource for the Inpatient Psychiatric Facility Quality Reporting (IPFQR) Program for the Centers for Medicare & Medicaid Services (CMS).

June 2023

Notices and Disclaimers

Current Procedural Terminology (CPT®)

CPT® only copyright 2004–2022 American Medical Association. All rights reserved.

International Classification of Diseases (ICD), Tenth Edition

ICD-10 copyright 2022 World Health Organization. All rights reserved.

Uniform Billing Codes

Uniform Billing Codes copyright 2022 American Hospital Association. All rights reserved.

Applicable FARS/DFARS Restrictions Apply to Government Use.

Contents

Notices and Disclaimers	2
Section 1: Follow-Up After Psychiatric Hospitalization (FAPH) Measure Specifications —Ver 1.0	
Description of Measure	4
Numerator Statement	4
Denominator Statement	6
Denominator Exclusions	7
Section 2: 30-Day All-Cause Unplanned Readmission Following Psychiatric Hospitalization in Inpatient Psychiatric Facility (IPF Readmission) Measure Specifications—Version 6.0	
Description of Measure	8
Numerator Statement	8
Denominator Statement	8
Statistical Risk Model	9
Factors Used for Risk Adjustment	9
CMS Disparity Methods Confidential Reporting	11
Section 3: Medication Continuation Following Inpatient Psychiatric Discharge (MedCont) Me Specifications—Version 4.0	
Description of Measure	12
Numerator Statement	12
Denominator Statement	15
Denominator Exclusions	15
Appendix A. Updates to Follow-Up After Psychiatric Hospitalization (FAPH) Measure Specifications	17
Appendix B. Updates to 30-Day All-Cause Unplanned Readmission Following Psychiatric Hospitalization in an IPF (IPF Readmission) Measure Specifications	18
Appendix C. Updates to Medication Continuation Following Inpatient Psychiatric Discharge (MedCont) Measure Specifications	
Appendix D. Planned Readmission Algorithm	20
Planned Readmission Algorithm (Version 4.0, 2022)	20
Appendix E. CMS Disparity Methods Confidential Reporting	22
Within-Hospital CMS Disparity Method	22
Across-Hospital CMS Disparity Method	22
Methods	23
Within-Hospital CMS Disparity Method	23
Across-Hospital CMS Disparity Method	25

Section 1: Follow-Up After Psychiatric Hospitalization (FAPH) Measure Specifications —Version 1.0

Description of Measure

CMS decided to replace the Follow-Up After Hospitalization for Mental Illness (FUH) measure with the FAPH measure, starting with the fiscal year (FY) 2024 payment determination and for subsequent years, because it is more broadly applicable to a larger patient population. FAPH assesses the percentage of inpatient psychiatric facility (IPF) hospitalizations for treatment of select mental health or substance use disorders that were followed by an outpatient mental health care or substance use disorder (SUD) encounter. Two rates are reported:

- The percentage of discharges for which the patient received follow-up within 7 days of discharge
- The percentage of discharges for which the patient received follow-up within 30 days of discharge

The performance period used to identify cases in the denominator is 12 months, starting in July. For FY 2024 reporting, the FAPH measure will use a performance period of July 1, 2021, through June 30, 2022. The measurement period is July 1, 2021, through July 30, 2022, 30 days after the close of the performance period, to identify follow-up visits in the numerator.

As this is a claims-based measure, there is no action required by facilities to collect and submit data for the measure. CMS will calculate the measure rates using Part A and Part B claims data that Medicare receives for payment purposes. CMS will calculate this measure by linking Medicare feefor-service (FFS) claims submitted by IPFs and subsequent outpatient providers for Medicare FFS IPF discharges. This approach requires no additional data collection or reporting by IPFs. Completion of this measure does not affect an IPF's payment determination.

For a full list of codes used in measure calculation, see the FAPH codebook posted on QualityNet at Qualitynet.cms.gov > Inpatient Psychiatric Facilities > Resources > Program Resources/View > Measure Resources. A summary of measure updates is in Appendix A.

Numerator Statement

This measure estimates the number of discharges from an IPF that are followed by an outpatient mental health care or SUD treatment encounter within 7 and 30 days after discharge. Outpatient encounters are defined as outpatient visits, intensive outpatient encounters, or partial hospitalizations provided by a mental health provider for which mental health or SUD diagnoses are mentioned anywhere on the follow-up visit claim. All codes used to identify providers are found in Medicare outpatient/carrier files.

Outpatient visits, intensive outpatient encounters, and partial hospitalizations are defined by the Current Procedural Terminology (CPT), Healthcare Common Procedure Coding System (HCPCS), and Uniform Billing (UB) Revenue codes listed in Table A1. A claim that meets any of the requirements in the table constitutes an outpatient visit. For a full list of codes, refer to the "Numerator Codes" tab of the FAPH codebook.

¹ For the IPF-PPS FY 2022 Rule, see: https://www.govinfo.gov/content/pkg/FR-2021-08-04/pdf/2021-16336.pdf.

Table A1. Codes to identify outpatient visits, intensive outpatient encounters, and partial hospitalizations

nospitalizations			1	
CPT (Part A or B claim				Telehealth modifier
90832, 90833, 90834, 9	0836, 908	337, 90838, 90839,	with or	GT
90840, 90867, 90868, 9	0869, 989	960, 98961, 98962,	without	
98966, 98967, 98968, 99201, 99202, 99203, 99204,				
99205, 99211, 99212, 99213, 99214, 99215, 99241,				
99242, 99243, 99244, 99245, 99341, 99342, 99343,				
99344, 99345, 99347, 9				
99383, 99384, 99385, 9				
99393, 99394, 99395, 9	9396, 993	397, 99401, 99402,		
99403, 99404, 99408, 9	9409, 994	11, 99412, 99441,		
99442, 99443, 99487, 9	9490, 994	92. 99493. 99495.		
99496, 99510	,	- , , ,		
	t tolohoal	th modifiers (Part A or		
	t telefical	til illodillers (i alt A oi		
B claims)	00007 0	20100 00110 00111	141	0.7
G0155, G0177, G0396,			with or	GT
G0443, G0463, G0466,			without	
G0512, H0001, H0002,	H0004, H	0005, H0007, H0016,		
H0022, H0031, H0034,	H0035, H	0036. H0037. H0039.		
H0040, H0046, H0047,				
H2011, H2012, H2013,				
H2018, H2019, H2020,				
S9475, S9480, S9484, S	59485, 11	006, 11007, 11012,		
T1015, T1040, T1041				
CPT with or without		Place of service		
telehealth modifiers				
(Part B claims)				
90791, 90792, 90845,	with	02, 03, 05, 07, 09, 10,	with or	GT
90847, 90849, 90853,		11, 12, 13, 14, 15, 16,	without	
90863, 90870, 90875,		17, 18, 19, 20, 22, 24,	Without	
90876, 99324, 99325,		33, 49, 50, 52, 53, 71,		
99326, 99327, 99328,		72		
99334, 99335, 99336,				
99337, 99381, 99382,				
99383, 99384, 99385,				
99386, 99387				
90791, 90792, 90832,	with	02, 03, 05, 07, 09, 10,	with or	GT
90833, 90834, 90836,	With	11, 12, 13, 14, 15, 16,	without	
90837, 90838, 90839,		17, 18, 19, 20, 22, 33,	Without	
		17, 10, 19, 20, 22, 33,		
90840, 90845, 90847,		49, 50, 52, 53, 57, 71,		
90849, 90853, 90875,		72		
90876				
99221, 99222, 99223,	with	02, 52, 53		
99231, 99232, 99233,				
99238, 99239, 99251,				
99252, 99253, 99254,				
99255				
		Towns of		
CPT with or without		Type of		
telehealth modifiers		service/facility type		
(Part A claims)		classification		
		(TYPSVC/FACTYP)		

00701 00702 00045	with	TYPSVC = 2 or 3 if	with or	GT
90791, 90792, 90845,	WILLI			GI
90847, 90849, 90853,		FACTYP = 1–4, 6, or 9	without	
90863, 90870, 90875,				
90876, 99221, 99222,		OR		
99223, 99231, 99232,				
99233, 99238, 99239,		FACTYP = 7 or 8		
99251, 99252, 99253,				
99254, 99255, 99324,				
99325, 99326, 99327,				
99328, 99334, 99335,				
99336, 99337, 99381,				
99382, 99383, 99384,				
99385, 99386, 99387				
UB Revenue (Part A claims)				
0510, 0513, 0515, 0516, 0517, 0519, 0520, 0521, 0522, 0523, 0526, 0527, 0528, 0529, 0900, 0901,				
0902, 0903, 0904, 0905	, 0906, 09	07, 0911, 0912, 0913, 091	4, 0915, 0	0916, 0917, 0919, 0944, 0945,
0982, 0983				

Claims with codes for emergency room visits do not count toward the numerator and are excluded. Emergency room visits are defined by the UB Revenue, CPT, and Place of Service (POS) shown in Table A2.

Table A2. Codes to identify emergency room visits

UB Revenue	0450, 0451, 0452, 0456, 0459, 0981
CPT	99281, 99282, 99283, 99284, 99285
Place of Service	23

Denominator Statement

The denominator includes discharges paid under the IPF prospective payment system (PPS) during the measurement period for Medicare FFS patients with a principal diagnosis of mental health or substance use disorders. Specifically, the measure includes IPF discharges (Table A3) for which the patient was:

- Discharged with a principal diagnosis of mental health, including dementia, or substance use disorders that would necessitate follow-up care with a mental health professional.
 - Defined using the ICD-10-CM diagnosis codes in the "Diagnosis Codes" tab of the FAPH codebook.
- Discharged alive to ensure they are eligible for follow-up care.
 - o Defined as any Discharge Status Code other than "20" (expired).
- Enrolled in Medicare Parts A and B during the month of the discharge date and at least one month after the discharge date to ensure data are available to capture the index admission and follow-up visits.
 - O Defined as having continuous (no gaps) Medicare Part A and Part B coverage with no Health Maintenance Organization (HMO). Therefore, the Entitlement Buy-in Indicator must be "3" or "C" and the HMO indicator must be "0" for both the month of discharge and the month following the discharge month for the IPF stay to qualify as continuous FFS.
- Six years of age or older on the date of discharge because follow-up with a mental health professional may not always be recommended for younger children.

- Defined using date of birth from the beneficiary data table from the Beneficiary Information on the Cloud (BIC).
- Admitted for fewer than 180 days.

Table A3. Codes to identify eligible IPF discharges

Criteria for eligible IPF discharges

Claim Type 60

CMS Certification Number (CCN) meets at least one of the following criteria:

- Last 4 digits of the CMS Certification Number (CCN) is 4000–4499 (Psychiatric Hospital excluded from inpatient prospective payment system)
- 3rd digit of CCN is 'S' (distinct Psychiatric Unit in an acute care hospital)
- 3rd digit of CCN is 'M' (Psychiatric Unit in a Critical Access Hospital [CAH])

Denominator Exclusions

Medicare files are used to identify all exclusions. The denominator excludes IPF discharges for patients who:

- Were admitted or transferred to acute and non-acute inpatient facilities within the 30-day follow-up period because admission or transfer to other institutions may prevent an outpatient follow-up visit from taking place.
 - o Defined using the UB Revenue codes in the "Admission Transfer Codes" tab of the FAPH codebook.
- Were discharged against medical advice (AMA) because the IPF may have limited opportunity to complete treatment and prepare for discharge.
 - o Defined using Discharge Status Code '07.'
- Died during the 30-day follow-up period because patients who expire may not have had the opportunity for an outpatient follow-up visit.
 - o Defined using beneficiary date of death in the beneficiary data table from the Beneficiary Information on the Cloud (BIC).
- Used hospice services or elected to use a hospice benefit any time during the measurement year, regardless of when the services began because patients in hospice may require different follow-up services.
 - Defined using the hospice codes listed in the "Hospice Codes" tab of the FAPH codebook.

Section 2: 30-Day All-Cause Unplanned Readmission Following Psychiatric Hospitalization in an Inpatient Psychiatric Facility (IPF Readmission) Measure Specifications—Version 6.0

Description of Measure

This facility-level measure, also referred to as READM-30-IPF in publicly reported data, estimates an unplanned, 30-day, risk-standardized readmission rate for adult Medicare FFS patient discharges from an IPF with a principal discharge diagnosis of a psychiatric disorder or dementia/Alzheimer's disease. The performance period used to identify cases in the measure population is 24 months, starting in July. For FY 2024 reporting, the IPF Readmission measure will use a performance period of July 1, 2020, through June 30, 2022. The measurement period includes data from the start of the performance period through 30 days after its close to identify readmissions. Data from 12 months before the start of the performance period through the performance period are used to identify risk factors.

For a full list of codes used in measure calculation, see the IPF Readmission codebook posted on QualityNet at Qualitynet.cms.gov > Inpatient Psychiatric Facilities > Resources > Program Resources/View > Measure Resources. A summary of measure updates is in Appendix B.

Numerator Statement

The risk-adjusted outcome measure does not have a traditional numerator and denominator. The numerator statement describes the outcome being measured. A readmission is defined as any admission, for any reason, to an IPF or a short-stay acute care hospital (including Critical Access Hospitals) that occurs within 30 days after the discharge date from an eligible index admission to an IPF, except those considered planned. The measure uses the CMS 30-day Hospital-Wide Readmission Measure Planned Readmission Algorithm to identify planned readmissions (for more information, see Appendix D). The algorithm follows two principles to identify planned readmissions:

- 1. Select procedures and diagnoses, such as transplant surgery, maintenance chemotherapy/radiotherapy, and rehabilitation care are always considered planned. For a full list of planned procedures and diagnoses, refer to the "PR1" and "PR2" tabs of the IPF Readmission codebook.
- 2. Some procedures, such as colorectal resection or aortic resection, are considered planned or unplanned depending on the accompanying principal discharge diagnosis. For a full list of such procedures, refer to the "PR3" tab of the IPF Readmission codebook. Specifically, a procedure is considered planned if it does not coincide with a principal discharge diagnosis of an acute illness or complication. For a full list of such principal discharge diagnoses, refer to the "PR4" tab of the IPF Readmission codebook.

Denominator Statement

The risk-adjusted outcome measure does not have a traditional numerator and denominator. The denominator statement describes the measure population. The measure population consists of eligible index admissions to IPFs. A readmission within 30 days will also be eligible as an index admission,

if it meets all other eligibility criteria. Patients may have more than one index admission within the measurement period.

Index admissions are defined as admissions to IPFs for patients with the following characteristics:

- Age 18 or older at admission.
- Discharged alive.
- Enrolled in Medicare FFS Parts A and B during the 12 months before, during the month of, and at least one month after the index admission.
- Discharged with a psychiatric principal diagnosis included in the "PsychCCS" tab of the IPF Readmission codebook. The list of diagnoses uses the Agency for Healthcare Research and Quality (AHRQ) Clinical Classification Software (CCS) ICD groupings. Information on sorting ICD codes into clinically coherent groups is available on the AHRQ CCS web page at https://www.hcup-us.ahrq.gov/toolssoftware/ccsr/ccsr archive.jsp#ccsr.
- Admitted for fewer than 180 days.

The measure population excludes admissions for patients with the following characteristics:

- Discharged against medical advice (AMA) because the IPF may have limited opportunity to complete treatment and prepare for discharge.
- Unreliable demographic and vital status data, defined as:
 - o Age greater than 115 years.
 - o Missing gender.
 - o Discharge status of "dead" but with subsequent admissions.
 - Death date prior to admission date.
 - Death date within the admission and discharge dates but the discharge status was not "dead."
- Readmissions on the day of discharge or day following discharge because those readmissions are likely transfers to another inpatient facility. The IPF that discharges the patient to home or to a non-acute care setting is accountable for subsequent readmissions.

Readmissions two days following discharge because readmissions to the same IPF within two days of discharge are combined within the same claim as the index admission and do not appear as readmissions due to the interrupted stay billing policy. Therefore, complete data on readmissions within two days of discharge are not available.

Statistical Risk Model

Hierarchical logistic regression is used to estimate a risk-standardized readmission rate.

Factors Used for Risk Adjustment

Four factors are included in the risk-adjustment model for the risk-standardized readmission rate:

- 1. Demographics (Table B1)
 - o Gender and age
- 2. Principal discharge diagnosis of the IPF index admission. Discharge diagnoses are summarized into 13 distinct principal discharge risk factors using a modified version of the

AHRQ CCS groupings. For a full list of codes, please refer to the "Principal DxICD10 CCS" tab of the IPF Readmission codebook.

3. Comorbidity risk variables

- Ocomorbidities are summarized into distinct psychiatric and non-psychiatric risk factors using a modified version of CMS's Hierarchical Condition Categories (HCC). For a full list of codes, refer to the "ModifiedCCIcd10" tab of the IPF Readmission codebook. The comorbidity risk factors are derived from three sources:
 - Secondary diagnoses of the index admission when not considered a potential complication of care.
 - Principal or secondary diagnoses of inpatient encounters during the 12 months prior to the index admission.
 - Primary or secondary diagnoses of outpatient encounters that had evaluation and management (E&M) procedure codes indicating services were provided by physicians or qualified health professionals. To eliminate diagnoses that may have been assigned during diagnostic workup without later confirmation, a minimum of two outpatient claims with a diagnosis in the same HCC are required during the 12 months prior to the index admission for inclusion as a risk variable for a given patient.
- 4. Other risk factor variables among psychiatric patients (Table B2)
 - Other risk factors were summarized into three distinct risk factor descriptions using Medicare FFS claims. For a full list of codes to identify suicide attempt/self-harm and aggression, refer to the "SuicideICD10" and "AggressionICD10" tabs of the IPF Readmission codebook.

Table B1. Demographic factors

Risk Factor Name/Description
Gender: male or female
Age: 18–34, 35–44, 45–54, 55–64, 65–74, 75–84, or 85+

Table B2. Other factors

Risk Factor Name/Description	
Suicide attempt/self-harm	At least 1 claim with a diagnosis in the 12 months prior to the index admission
	Secondary diagnosis during the index admission
Aggression	Diagnosis during inpatient admission in the 12 months prior to the index admission
	At least 2 outpatient claims in the 12 months prior to the index admission
	Secondary diagnosis during the index admission
Discharge disposition	Discharged against medical advice (AMA) in the prior 12 months
	Not discharged AMA in the prior 12 months
	No admissions to determine AMA discharge

CMS Disparity Methods Confidential Reporting

Identifying disparities in care is an important step toward closing gaps in care. CMS has developed methodologies to examine quality differences between patients with and without social risk and demographic variables, specifically patients who are eligible for both Medicare and Medicaid (dually eligible) and those who are eligible only for Medicare (non-dually eligible). Disparities in health status and hospital outcomes are well established for patients who are dually eligible.

The two methods used to calculate differences in IPF readmissions between patients who are dually eligible and those who are non-dually eligible are:

- Within-Hospital CMS Disparity Method: compares the quality of care for patients who are and are not dually eligible within the same IPF. This method shows whether facilities are closer to achieving health equity across different subgroups of their own patients.⁴
- Across-Hospital CMS Disparity Method: compares the quality of care for patients who are
 dually eligible at one IPF to the quality of care for patients who are dually eligible at other
 IPFs. This method shows whether some IPFs provide better care (through better outcomes)
 for patients who are dually eligible than other IPFs do.

Additional information on disparity methods reporting is available in Appendix E.

_

² Social risk and demographic variables are social risk factors (such as disability status, low-income status, or geographic indices) that influence health outcomes and demographic factors (such as gender, race, ethnicity, and sexual orientation) that are associated with structural inequity.

³ Office of the Assistant Secretary for Planning and Evaluation (ASPE). Report to Congress: Social Risk Factors and Performance Under Medicare's Value-Based Purchasing Programs. 2016; Report to Congress: Social Risk Factors and Performance Under Medicare's Value-Based Purchasing Programs | ASPE (hhs.gov).

⁴ **Health equity** is the attainment of the highest level of health for all people, where everyone has a fair and just opportunity to attain their optimal health regardless of race, ethnicity, disability, sexual orientation, gender identity, socioeconomic status, geography, preferred language, or other factors that affect access to care and health outcomes.

Section 3: Medication Continuation Following Inpatient Psychiatric Discharge (MedCont) Measure Specifications—Version 4.0

Description of Measure

This measure assesses whether psychiatric patients admitted to an IPF for major depressive disorder (MDD), schizophrenia, or bipolar disorder filled a prescription for evidence-based medication within two days prior to discharge and 30 days post-discharge. The performance period for the measure is two years, starting in July. For FY 2024 reporting, the MedCont measure will use a performance period of July 1, 2020, through June 30, 2022. The measurement period is two days prior to the start of the performance period through 30 days after the close of the performance period, to identify medications dispensed two days prior to 30 days post-discharge.

As this is a claims-based measure, there is no action required by facilities to collect and submit data for the measure. CMS will calculate the measure rates using Part A and Part B claims data that Medicare receives for payment purposes. CMS will calculate this measure by linking Medicare FFS claims submitted by IPFs and subsequent outpatient providers for Medicare FFS IPF discharges. This approach requires no additional data collection or reporting by IPFs. Completion of this measure does not affect an IPF's payment determination.

For a full list of codes used in measure calculation, see the MedCont codebook posted on QualityNet at Qualitynet.cms.gov > Inpatient Psychiatric Facilities > Resources > Program Resources/View > Measure Resources. A summary of measure updates is in Appendix C.

Numerator Statement

The numerator for this measure includes:

- 1. Discharges with a principal diagnosis of MDD in the denominator population for which patients were dispensed evidence-based outpatient medication within two days prior to discharge through 30 days post-discharge
- 2. Discharges with a principal diagnosis of schizophrenia in the denominator population for which patients were dispensed evidence-based outpatient medication within two days prior to discharge through 30 days post-discharge
- 3. Discharges with a principal diagnosis of bipolar disorder in the denominator population for which patients were dispensed evidence-based outpatient medication within two days prior to discharge through 30 days post-discharge

The following tables show the evidence-based medications for treating MDD (Table C1), schizophrenia (Table C2), and bipolar disorder (Table C3), by class. The route of administration includes all oral formulations and the long-acting (depot) injectables of the medications listed in this section, except where noted. Active ingredients for the oral medications listed are limited to oral, buccal, sublingual, and translingual formulations. Obsolete drug products are excluded from National Drug Codes (NDCs) with an inactive date more than three years before the beginning of the measurement period.

Table C1. Medications for treatment of MDD

Туре	Medication
Monoamine Oxidase Inhibitors	-isocarboxazid
	-phenelzine
	-selegiline (transdermal patch)
	-tranylcypromine
Selective Serotonin Reuptake Inhibitors (SSRI)	-citalopram
	-escitalopram
	-fluoxetine
	-fluvoxamine
	-paroxetine
	-sertraline
Serotonin Modulators	-nefazodone
	-trazodone
	-vilazodone
	-vortioxetine
Serotonin Norepinephrine Reuptake Inhibitors	-desvenlafaxine
(SNRI)	-duloxetine
	-levomilnacipran
	-venlafaxine
Tricyclic and Tetracyclic Antidepressants	-amitriptyline
	-amoxapine
	-clomipramine
	-desipramine
	-doxepin
	-imipramine
	-maprotiline
	-nortriptyline
	-protriptyline
	-trimipramine
Other Antidepressants	-bupropion
	-mirtazapine
Psychotherapeutic Combinations	-amitriptyline-chlordiazepoxide
	-amitriptyline-perphenazine
	-fluoxetine-olanzapine

Table C2. Medications for treatment of schizophrenia

Туре	Medication
First-generation Antipsychotics	-chlorpromazine
	-fluphenazine
	-haloperidol
	-haloperidol lactate
	-loxapine succinate
	-molindone
	-perphenazine
	-pimozide
	-prochlorperazine
	-thioridazine
	-thiothixene
	-trifluoperazine
Second-generation (Atypical) Antipsychotics	-aripiprazole
	-asenapine
	-brexpiprazole
	-cariprazine
	-clozapine
	-iloperidone
	-lurasidone
	-olanzapine
	-paliperidone
	-quetiapine
	-risperidone
	-ziprasidone
	-lumateperone
Psychotherapeutic Combinations	-amitriptyline-perphenazine
	-fluoxetine-olanzapine
Long-Acting (Depot) Injectable Antipsychotics	-fluphenazine decanoate
	-haloperidol decanoate
	-aripiprazole
	-aripiprazole lauroxil
	-olanzapine pamoate
	-paliperidone palmitate (1-month extended-
	release injection)
	-risperidone
	-risperidone microspheres

Table C3. Medications for treatment of bipolar disorder

Туре	Medication
Anticonvulsants	-carbamazepine
	-divalproex sodium
	-lamotrigine
	-valproic acid
First-generation Antipsychotics	-chlorpromazine
	-haloperidol
	-haloperidol lactate
	-loxapine succinate
Second-generation (Atypical) Antipsychotics	-aripiprazole
	-asenapine
	-cariprazine
	-clozapine
	-lurasidone
	-olanzapine
	-quetiapine
	-risperidone
	-ziprasidone
	-lumateperone
Lithium Salts	-lithium
	-lithium carbonate
	-lithium citrate
Psychotherapeutic Combinations	-fluoxetine-olanzapine
Long-acting (depot) Injectable Antipsychotics	-haloperidol decanoate
	-aripiprazole
	-aripiprazole lauroxil
	-olanzapine pamoate
	-risperidone
	-risperidone microspheres

Denominator Statement

The target population for this measure is Medicare FFS beneficiaries with Part D coverage ages 18 years and older discharged from an IPF with a principal diagnosis of MDD, schizophrenia, or bipolar disorder.

The denominator for this measure includes patients discharged from an IPF who:

- Had a principal diagnosis of MDD, schizophrenia, or bipolar disorder. For a full list of codes, please refer to the "Diagnosis Codes" tab of the MedCont codebook.
- Were 18 years of age or older at admission.
- Were enrolled in Medicare FFS Part A and Part B during the index admission and Parts A, B, and D two days prior to discharge through at least 30 days post-discharge.
- Were alive at discharge and alive during the follow-up period.
- Had a discharge status code indicating they were discharged to home or home health care without a planned readmission.
- Were admitted for fewer than 180 days.

Denominator Exclusions

The denominator for this measure excludes discharged patients who:

- Received electroconvulsive therapy (ECT) during the inpatient stay or follow-up period.
- Received transcranial magnetic stimulation (TMS) during the inpatient stay or follow-up period.
- Were pregnant at discharge.
- Had a secondary diagnosis of delirium at discharge.
- Had a principal diagnosis of schizophrenia with a secondary diagnosis of dementia at discharge.

For a full list of codes, please see the "Exclusions" tab of the MedCont codebook.

Appendix A. Updates to Follow-Up After Psychiatric Hospitalization (FAPH) Measure Specifications

Version 1.0—Fiscal Year 2024 Public Reporting

This measure is new to the IPFQR program in FY 2024, no updates to report.

Appendix B. Updates to 30-Day All-Cause Unplanned Readmission Following Psychiatric Hospitalization in an IPF (IPF Readmission) Measure Specifications

Version 6.0—Fiscal Year 2024 Public Reporting

Owing to the high number of codes, the measure's codebook has a column to indicate if a code was added.

- 1. Added methodology for disparity reporting by dual eligibility status.
- 2. Updated measure description to differentiate between performance period and measurement period.
- 3. Added 42 new ICD-10 codes to the "Principal_DxICD10_CCS" tab of the IPF Readmission codebook.
- 4. Added 74 new ICD-10 codes to the "ModifiedCCIcd10" tab of the codebook.
- 5. Added eight new ICD-10 codes to the "SuicideICD10" tab of the codebook.
- 6. Added 218 ICD-10-CM codes to the "ICD10CCS ISRreadmitdx" tab of the codebook.
- 7. Combined tabs "PR3b-ICD-10 procedure codes" and "PR3", under "PR3" tab
- 8. Combined tabs "Pr4DiagnosisICD10" and "PR4", "under "PR4" tab
- 9. Added 116 new and removed seven codes from the "PR3" tab of the codebook to align with PRA v4.0 2023.
- 10. Added two new CCS Diagnosis categories, added 24 new ICD-10-CM codes, revised 22 ICD-10-CM codes, removed 1,181 ICD-10-CM codes under the two added CCS Diagnosis categories, and removed 26 ICD-10-CM codes from the "PR4" tab of the codebook to align with PRA v4.0 2023.

Appendix C. Updates to Medication Continuation Following Inpatient Psychiatric Discharge (MedCont) Measure Specifications

Version 3.0—Fiscal Year 2023 Public Reporting

Owing to the high number of codes, the measure's codebook has a column to indicate whether a code was added.

- 1. Updated the denominator statement to clarify the requirement of Part D enrollment two days prior to discharge to 30 days post discharge to match numerator requirements.
- 2. Added one ICD-10 CM diagnosis code to the "Diagnosis Codes" tab of the MedCont codebook.
- 3. Added eight ICD-10 CM codes to the "Exclusions" tab of the MedCont codebook.
- 4. Added 2,514 NDC codes and removed 932 NDC codes from the "Numerator NDCs" tab of the MedCont codebook.

Appendix D. Planned Readmission Algorithm

Planned Readmission Algorithm (Version 4.0, 2023)⁵

IPF Readmission excludes readmissions identified as planned through the Planned Readmission Algorithm. The algorithm is a set of criteria for classifying readmissions as planned using Medicare claims and VA administrative data. The algorithm identifies admissions that are typically planned and may occur within 30 days of discharge from the IPF.

The planned readmission algorithm has three fundamental principles:

- 1. A few specific, limited types of care are always considered planned (transplant surgery, maintenance chemotherapy/immunotherapy, rehabilitation).
- 2. Otherwise, a planned readmission is defined as a non-acute readmission for a scheduled procedure.
- 3. Admissions for acute illness or for complications of care are never planned.

The algorithm was developed and is maintained by Yale New Haven Health Services Corporation as part of the hospital-wide readmission measure. In 2013, CMS applied the algorithm to its other readmission measures. The planned readmission algorithm uses a flowchart and four tables of specific AHRQ CCS procedure categories, AHRQ CCS diagnosis categories, and singular ICD-10 codes to classify readmissions as planned. Readmissions are considered planned if ANY of the following occurs during the readmission:

- A procedure is performed that is in one of the procedure categories that are always planned regardless of diagnosis.
- The principal diagnosis is in one of the diagnosis categories that are always planned.
- A procedure is performed that is one of the defined potentially planned procedures and the principal diagnosis is not in the list of defined acute discharge diagnoses.

Methodology for the Planned Readmission Algorithm is available in the 2023 All-Cause Hospital-Wide Measure Updates and Specifications Report: Hospital-Wide Readmission available here on QualityNet. The diagnoses and procedures referred to above can be found in Tables PR1 through PR4 in the FY 2024 IPF Readmission Measure Codebook posted here on QualityNet.

Note that CCS mappings to ICD-10-CM and ICD-10-PCS codes are available here on *QualityNet*.

⁵ For more information, see QualityNet's Readmission Measures Methodology page: https://qualitynet.cms.gov/inpatient/measures/readmission/methodology.

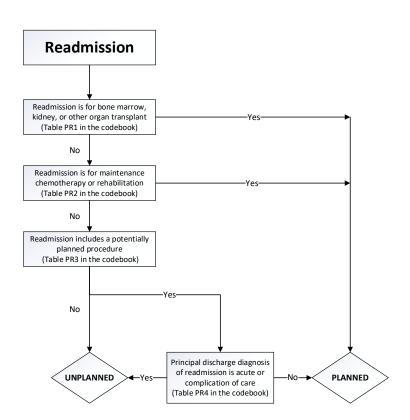


Figure D.1 Planned Readmission Algorithm Version 4.0 2022 Flowchart

Appendix E. CMS Disparity Methods Confidential Reporting

Background

Promoting health equity is a priority in CMS's <u>Meaningful Measures Initiative</u>, an effort that includes a "health care system that promotes quality outcomes, safety, equity, and accessibility for all individuals, especially for people in historically underserved and under-resourced communities."

In 2018, on behalf of CMS, Yale New Haven Health Services Corporation—Center for Outcomes Research and Evaluation developed two methodologies for examining quality differences between subgroups of patients with and without social risk factors, called the CMS Disparity Methods.⁷

Within-Hospital CMS Disparity Method

The *Within-Hospital CMS Disparity Method* measures differences in the quality of care by comparing results for different patient social or demographic factors *within an individual IPF*; for example, between patients who are dually and non-dually eligible. More specifically, it answers the question:

"Could patients who are dually eligible for Medicare and Medicaid and who receive services at Facility A have worse health outcomes than patients who are non-dually eligible and receive services at Facility A?" IPFs can use the results from this method to determine whether they have a gap in the care provided to patients who are dually eligible for Medicare and Medicaid compared to care provided to patients who are non-dually eligible for these programs.

Across-Hospital CMS Disparity Method

The Across-Hospital CMS Disparity Method compares performance <u>across IPFs</u> by calculating an IPF's outcome rate separately for patients who are dually eligible. More specifically, it answers the question:

"How does Facility A's provision of care for patients who are dually eligible for Medicare and Medicaid compare with the provision of care by other facilities to similar patients?" IPFs can use the results from this method to compare their rate for patients who are dually eligible to other facilities, their state, and the nation.

Both methods are designed to align with an overall quality outcome measure and be reported in addition to the overall measure results, providing complementary information that addresses health equity.

CMS has been using the disparity methods for reporting the Inpatient Quality Reporting (IQR) program 30-day readmission measures: acute myocardial infarction (AMI), chronic obstructive pulmonary disease (COPD), coronary artery bypass graft (CABG) surgery, elective total hip arthroplasty (THA)/total knee arthroplasty (TKA), heart failure (HF), pneumonia, and hospital-wide readmission.

⁶ For more information, see What is the CMS National Quality Strategy? at https://www.cms.gov/medicare/quality-initiatives-patient-assessment-instruments/value-based-programs/cms-quality-strategy.

⁷ For more information, see QualityNet's Disparity Methods Confidential Reporting page at https://qualitynet.cms.gov/inpatient/measures/disparity-methods/methodology.

Methods

Within-Hospital CMS Disparity Method

The Within-Hospital CMS Disparity Method evaluates the difference in readmission rates between patients who are dually eligible and those who are non-dually eligible, while accounting for differences in the clinical case mix, the overall rate of readmission, and variation in the effect of dual eligibility within IPFs. The method uses the same risk-adjustment model used in calculating results for the overall readmission measure, to account for differences in demographic (for example, age) and clinical characteristics (that is, chronic conditions) that are known to be associated with outcomes.

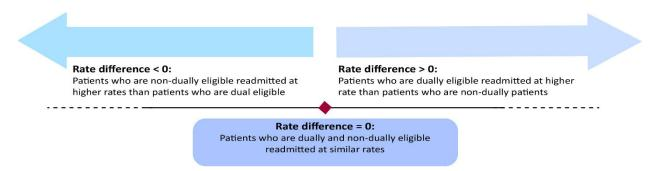
Rate Difference

To interpret the IPF-specific disparity effect, we report the result as a rate difference (RD) between patients who are dually eligible and those who are non-dually eligible. To do so, we calculate the difference in predicted readmission rate between an "average" patient who is dually eligible and an "average" patient who is non-dually eligible at each IPF. For this calculation, an "average" patient has average values for each of the clinical and demographic risk factors of all the patients in the measure cohort. Because all clinical and demographic risk factors are centered, this calculation is greatly simplified.

In interpreting RD values (Figure 1):

- If the RD is greater than zero, dually eligible patients at that IPF have a higher readmission rate on average than non-dually eligible patients within that same IPF.
- If the RD is equal to zero, it reflects that on average there are no disparities in readmission rates between dually eligible and non-dually eligible patients within the same IPF.
- If the RD is lower than zero, dually eligible patients have a lower readmission rate on average than non-dually eligible patients within a IPF.

Figure 1. Interpreting Rate Differences for Dually Eligible Patients Using the Within-Hospital CMS Disparity Method



For example, at facility A, if the average patient who is dually eligible has a predicted readmission rate of 16.8% and the average patient who is non-dually eligible has a predicted readmission rate of

14.7%, the RD for facility A would be +2.1%. This means that the readmission rate for patients who are dually eligible is 2.1% higher than the rate for patients who are non-dually eligible.

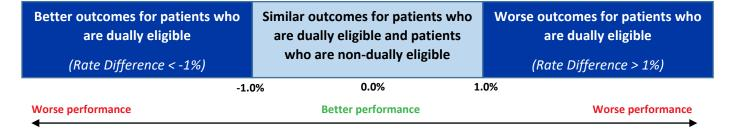
Categorizing Hospital Performance

To aid with comparisons across IPFs, the final results are placed into three performance categories based on the size and direction of the RD. The performance categories are as follows (Figure 2):

- "Better outcomes for patients who are dually eligible" if the RD is less than -1 percent. This is interpreted as meaning that patients who are dually eligible have lower readmission rates (compared to patients who are non-dually eligible).
- "Similar outcomes for patients who are dually eligible and non-dually eligible" if the RD is between -1 percent and 1 percent. This is interpreted as meaning that patients who are dually eligible and non-dually eligible have similar readmission rates.
- "Worse outcomes for patients who are dually eligible" if the RD is greater than 1 percent. This is interpreted as meaning that patients who are dually eligible have higher readmission rates (compared to patients who are non-dually eligible).

A fixed interval standard is used across the three performance categories, defined by a difference of one excess readmission per 100 (or 1%). This approach emerged as being a balanced, intuitively meaningful, and statistically reliable standard that can be applied consistently across all measures.

Figure 2. Example of Performance Categorization for the Within-Hospital CMS Disparity Method



Minimum Sample Size for Reporting Results

At the IPF level, overall quality measures are considered reliable for sample sizes of 25 or more cases; therefore, consistent with the overall quality measures, results for the Within-Hospital CMS Disparity Method are only reported for IPFs with at least 25 cases overall, with at least 12 cases in each subgroup (dually eligible, non-dually eligible). IPFs with fewer than a total of 25 patients are assigned the "Number of cases too small" category and no rate difference will be calculated for them. For confidential reporting, all IPFs with at least one dually eligible patient and one non-dually eligible patient will receive their RD, regardless of the sample size; however, only IPFs that meet the minimum threshold for reporting will be included in generating the performance categories.

Performance categorization will not be done if less than 10% of IPFs meet the case minimum described above. Reporting comparative performance categorization for measures with low reporting volumes risks masking disparities that exist in facilities that do not meet reporting minimums, which are frequently higher than IPFs that do meet reporting minimums.

Across-Hospital CMS Disparity Method

The Across-Hospital CMS Disparity Method measures and compares IPF performance for the subgroup of patients who are dually eligible. A risk-standardized readmission rate (RSRR) is calculated only for patients who are dually eligible for each IPF. This contrasts with the Within-Hospital CMS Disparity Method, which calculates the RD between patients who are dually eligible and non-dually eligible within a given IPF. To measure across-hospital differences in readmission for patients who are dually eligible we apply the overall measure methodology to the cohort of patients who are dually eligible at each IPF.

Risk-Standardized Readmission Rates for Patients Who Are Dually Eligible

Similar to the overall quality measures, the results of the risk-adjustment model are used to construct the ratio of the total number of predicted readmissions for patients who are dually eligible to the total number of expected readmissions for patients who are dually eligible for each IPF. Predicted readmission for patients who are dually eligible is defined as the sum of the predicted probabilities of readmission for patients who are dually eligible at that IPF, including the IPF-specific effect. Expected readmission for patients who are dually eligible is defined as the sum of the predicted probabilities under the assumption that the hospital-specific effect is zero. This ratio is multiplied by the overall national readmission rate for patients who are dually eligible to produce an RSRR for patients who are dually eligible.

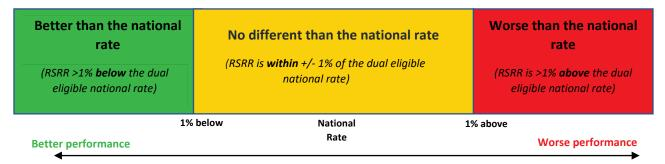
Categorizing Hospital Performance

To aid with comparisons across IPFs, final results are categorized into three groups based on the dual eligible RSRR as compared to the dual eligible national rate. The groups are as follows:

- "Better than the national rate" if the RSRR for patients who are dually eligible is 1 percent lower than the national average readmission rate for patients who are dually eligible.
- "No different than the national rate" if the RSRR is between -1 percent and 1 percent (inclusive) of the national average readmission rate for patients who are dually eligible.
- "Worse than the national rate" if the RSRR is more than 1 percent higher than the national average readmission rate for patients who are dually eligible.

A fixed interval standard is used across the three performance categories, defined by a difference of one excess readmission per 100 (or 1%). This approach emerged as one which balanced being the most intuitively meaningful and statistically reliable standard that can be applied consistently across all measures. Please note that this is different than the approach used in the overall measures of readmission, which use confidence intervals (CIs) to identify outliers.

Figure 3. Example of Performance Categorization for the Across-Hospital CMS Disparity Method



Minimum Sample Size for Reporting Results

Results for the Across-Hospital CMS Disparity Method are only reported for IPFs with at least 25 dually eligible patients overall. IPFs with fewer than 25 patients who are dually eligible will be categorized as "Number of cases too small" and no RSRR for patients who are dually eligible will be calculated for them. For confidential reporting, all IPFs with at least one dually eligible patient will receive their dual-specific RSRR, regardless of the sample size; however, only IPFs that meet the minimum threshold for reporting will be included in performance categorization.

Performance categorization will not be done if less than 10% of IPFs meet the case minimum described above. Reporting comparative performance categorization for measures with low reporting volumes risks masking disparities that exist in facilities that do not meet reporting minimums, which are frequently higher than IPFs that do meet reporting minimums.